

INTERNATIONAL JOURNAL OF INNOVATIVE RESEARCH IN ELECTRICAL, ELECTRONICS, INSTRUMENTATION AND CONTROL ENGINEERING ol. 4. Issue 4. April 2016

# Artificial Neural Network based **Face Recognition**

# Biju V.G.<sup>1</sup>, Anu S. Nair<sup>2</sup>, Prajinlal P<sup>3</sup>, Sajna B. John<sup>4</sup>, Arun P.M.<sup>5</sup>, Akhila K.A<sup>6</sup>

Associate Professor, Electronics & Communication Engg., College of Engineering, Munnar, India<sup>1</sup>

Assistant Professor, Electronics & Communication Engg., College of Engineering, Munnar, India<sup>2</sup>

UG Scholar, Electronics & Communication Engg., College of Engineering, Munnar, India 3,4,5,6

Abstract: The paper focused to reduce the computational complexity in face detection and improve the accuracy rate of face recognition. Face detection is one of the method that uses biometric features which detect the face automatically by compressed system by taking the image or video. The system utilizes Viola-Jones algorithm is detecting face from given image. The main challenging problems in face detection are illumination, noise reduction and low resolution. Viola Jones algorithm have the highest accuracy in face detection. Artificial Neural Network used for face recognition. ANN has the highest accuracy in face recognition.

Keywords: Face extraction, Face recognition, Face Detection, Biometric Features.

# I. INTRODUCTION

During the past few years, considerable progress has been made in face detection and face recognition on video based system. Many algorithms and methods have been developed for detection and recognition of face. In face recognition system the first step is face detection. The face detection can be based on skin color, motion, facial appearance or combination of all these parameters. Face detection locate the exact position and size of the human face in the image or in video frame. And then second step is features extraction. It is to extract the features of eyes, nose and mouth to normalize the detected face. Most of the facial feature extraction methods undergo certain difficulties such as illumination, noise, low resolution, orientation, time consuming and color space. The third step is face recognition. It involves one to many matches that compare a query face image/video frame in the database to determine the identity of the query face. The The whole system is divided into mainly four parts and extracted features from the input faces is stored in the it is shown in fig.1. They are: 1) Data base creation database [1]. It outputs the identity of the face when a 2) Neural network training 3) Test image using Viola Jones match is found with sufficient confidence or indicates as 4)Face recognition unknown face otherwise. Two methods are proposed in this paper Viola-Jones algorithm for detection and artificial neural network for face recognition Face detection has become an interesting and active area in study and research, in recent years because of the increase in the security demands and low good working of the present applications [2]. Biometric is the science and technology of measuring and analyzing the biological features of human. Face detection is one of the method to find the presence of face in the image (usually in the gray scale). If there is the presence of the image, the content of each face and image location is returned. This is the first step of any fully automatic system, which analyses the information contained in faces (identity, gender, expression, which the locations and sizes of all objects in an image that belong to a given class are found. Through the step of face detection and recognition, we recognize

the relative position of eyes, noise, ears from an individual face. Face detection is an almost unique biometric identity. The chance for having similar faces particularly is very few. Still for increasing the security demands and security factor we can combine this biometric technique [3]. The application of face recognition can be combined with the fingerprint system, iris or any other biometric system to increase the level of security. There are two parts in the face recognition system. First one is the face region extraction (face detection) and the second is the face recognition. Both of the components of the face recognition system should be initially accurate to offer the higher level of user satisfaction with low response time.

## **II. METHODOLOGY**

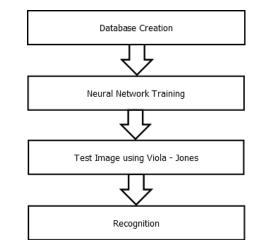


Fig 1:Block Diagram of proposed system

INTERNATIONAL JOURNAL OF INNOVATIVE RESEARCH IN ELECTRICAL, ELECTRONICS, INSTRUMENTATION AND CONTROL ENGINEERING Vol. 4. Issue 4. April 2016

### A. Database Creation

an image frame grabbed from the video stream transmitted rectangular area, they are generally more complex. The by the camera [4]. This block will serve as the starting figure illustrates the four different types of features used in point of the system and feeds the succeeding block with an the framework. The value of any given feature is always image which is derived from the original image. This step simply the sum of the pixels within clear rectangles processes the image in such a way where that it first tries to determine whether a human face is present in the image or not. If not, it then takes the succeeding image frame Jones algorithm to detect people's faces, noses, eyes, from the video and conducts the same process repeatedly until a face is detected. The data base consists of the images which is grabbed from the video stream with a 2 second delay .i.e ,in every 2 second frames are captured and stored in the data base. This data base is used for the further training section and the same is used for the face bear some resemblance to Haar basis functions, which recognition too.

#### B. Neural Network Training

This block begins after the Data base creation. It accepts, as input, the processed image produced by the previous block. This block is a crucial part of any face recognition system. One of the important factors for this part is the measurement of certain biometric facial features which can be considered as unique for every person [5]. These are then detected, extracted, and measured from the alternatives such as steerable filters. Although they are persons processed face image. These measurements are then passed through processes which will produce a representation of these characteristics in numerical vector form. These are large number of very simple processing matched using Haar Features. A few properties common to neuron-like processing elements in ANN [6]. There is a human faces are, the eye region is darker than the upperlarge number of weighted connections between the cheeks and the nose bridge region is brighter than the eyes. elements. Distributed representation of knowledge over Composition of properties forming matching facial the connections Knowledge is acquired by network features are, Location and size of eyes, mouth, bridge of through a learning process [7]. The network is provided nose. The four features matched by this algorithm are then with a correct answer (output) for every input pattern. The sought in the image of a face .Rectangle features can be basic working principle of a neural network is shown in calculated as per the equation the Fig.2. Weights are determined to allow the network to produce answers as close as possible to the known correct answers.

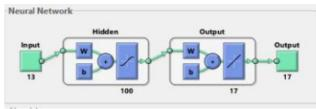


Fig 2: Neural Network

#### C. Test Image using Viola-Jones

The Viola Jones object detection framework is the first object detection framework to provide competitive object detection rates in real-time proposed in 2001 by Paul Viola and Michael Jones[8]. Although it can be trained to detect a variety of object classes, it was motivated primarily by the problem of face detection. This algorithm is previous block. implemented in Open CV as cvHaar Detect Objects. The feature employed by the detection framework universally D. Face Recognition involves the sums of image pixels within rectangular Facial recognition (or face recognition) is a type of areas. As such, they bear some resemblance to Haar basis biometric software application that can identify a specific functions, which have been used previously in the realm of individual in a digital image by analyzing and comparing

image-based object detection. However, since the features This block processes the input image. The input image is used by Viola and Jones all rely on more than one subtracted from the sum of the pixels within shaded rectangles. The cascade object detector uses the Violamouth, or upper body. The Classification Model property controls the type of object to detect. By default, the detector is configured to detect faces. The features sought by the detection framework universally involve the sums of image pixels within rectangular areas. As such, they have been used previously in the realm of image-based object detection. However, since the features used by Viola and Jones all rely on more than one rectangular area, they are generally more complex. The figure on the right illustrates the four different types of features used in the framework. The value of any given feature is the sum of the pixels within clear rectangles subtracted from the sum of the pixels within shaded rectangles. Rectangular features of this sort are primitive when compared to sensitive to vertical and horizontal features, their feedback is considerably coarser. Haar Features All human faces share some similar properties. These regularities may be

$$Value = \sum (pixels in black area) - \sum (pixels in white area)$$
(1)

An image representation called the integral image evaluates rectangular features in constant time, which gives them a considerable speed advantage over more sophisticated alternative features. Because each feature's rectangular area is always adjacent to at least one other rectangle, it follows that any two rectangle feature can be computed in six array references, any three-rectangle feature in eight, and any four-rectangle feature in nine. The integral image at location (x,y), is the sum of the pixels above and to the left of (x,y), inclusive. In this block, the data taken from the images are simulated through an ANN which has been previously trained using a set of n training images for every person to be recognized by the system. The input to this part will be a vector array with 14 values which was produced by the



INTERNATIONAL JOURNAL OF INNOVATIVE RESEARCH IN ELECTRICAL, ELECTRONICS, INSTRUMENTATION AND CONTROL ENGINEERING Vol. 4. Issue 4. April 2016

patterns. Facial recognition systems are commonly used for security purposes but are increasingly being used in a variety of other applications [9]. The face authentication is done if the input images are matched each other. However, if the matching is not done then un authentication is done automatically [10]. The whole data flow through the entire system is shown as a flow chart in Fig.3.

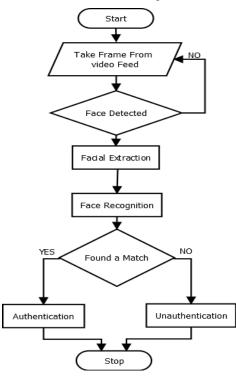


Fig 3: Flow Chart

### **III. RESULTS AND DISCUSSION**

There are different steps involved in the face recognition process. The system begins with grabbing the image from a video stream provided. The input for this process, which high level of accuracy and reliability. This system was comes directly from the camera and the continuous stream tested on a number of face images with variations in of images is given to the system, and the system take a illumination and orientation and it was observed that the frame at a time for the further processing and that input recognition rate was improved on the application of ANN image is shown in the Fig.4. The system determines algorithm. For further advancement, we can include a GPS through a set of steps if a person's face is present in the and an MMS module to easily identify the intruder and image or not. In case if no faces are found from the image, can trace the current location of the vehicle that they are the system will automatically continue to repeat the travelling. Also, once the face of the user is identified as previous sequence until a face is detected. The feature the authorized user, we can create different profiles for extracted image is shown in the Fig.5. The face each user and different driver modes can be set according authentication is done if the input images are matched to the comfort of the user. each other. However, if the matching is not done then un authentication is done automatically.



Fig 4: Input Images



Fig 5: Feature Extraction

The testing was done for 40 test images. Out of 40 test images 34 images were detected correctly and 37 images were recognised successfully.

The accuracy rate of face detection and recognition as shown in the Table 1. The accuracy calculated by inputs different images with different illumination focusing conditions.

| Table | 1 |
|-------|---|
|       |   |

| Accuracy Rate (%) |     |
|-------------------|-----|
| Face Detection    | 85% |
| Face Recognition  | 92% |

#### **IV. CONCLUSION**

The simulation part of a Security System using face recognition technique is presented in this paper. It increases the security of the system from being accessed by unauthorized persons. It is a cost effective and extendible security system which also allows easy identification of intruders trying to break into a secured locker. Also it is much cheaper and smarter than the traditional systems. The overall system will provide much more improved features than conventional systems, with

### REFERENCES

- [1] S. Agrawal and P. Khatri, "Facial expression detection techniques: based on viola and jones algorithm and principal component analysis," in Advanced Computing & Communication Technologies (ACCT), 2015 Fifth International Conference on, pp. 108-112, IEEE, 2015.
- [2] S. Padmapriya and E. A. KalaJames, "Real time smart car lock security system using face detection and recognition," in Computer Communication and Informatics (ICCCI), 2012 International Conference on, pp. 1-6, IEEE, 2012.
- D. A. Chowdhry, A. Hussain, M. Ur Rehman, F. Ahmad, A. [3] Ahmad, and M. Pervaiz, "Smart security system for sensitive area



INTERNATIONAL JOURNAL OF INNOVATIVE RESEARCH IN ELECTRICAL, ELECTRONICS, INSTRUMENTATION AND CONTROL ENGINEERING Vol. 4, Issue 4, April 2016

using face recognition," in Sustainable Utilization and Development in Engineering and Technology (CSUDET), 2013 IEEE Conference on, pp. 11–14, IEEE, 2013.

- [4] Y.-Q. Wang, "An analysis of the viola-jones face detection algorithm," Image Processing On Line, vol. 4, pp. 128–148, 2014.
- [5] A. Verma and M. S. Singh, "Face detection and recognition-a review,"
- [6] M. C. D. Fernandez, K. J. E. Gob, A. R. M. Leonidas, R. J. J. Ravara, A. A. Bandala, and E. P. Dadios, "Simultaneous face detection and recognition using viola-jones algorithm and artificial neural networks for identity verification," in Region 10 Symposium, 2014 IEEE, pp. 672–676, IEEE, 2014.
- [7] S. Mantri and K. Bapat, "Neural network based face recognition using matlab," International Journal of Computer Science Technology, vol. 1, no. 1, pp. 6–9, 2011.
- [8] K. Yadhul, B. M. I. Thusnavis, P. Lakshmi, and A. Saju, "Face detection and recognition with video database,"
- [9] J. Nagi, S. K. Ahmed, and F. Nagi, "A matlab based face recognition system using image processing and neural networks," in 4th International Colloquium on Signal Processing and its Applications, pp. 83–88, 2008.
- [10] J. Joseph and K. Zacharia, "Automatic attendance management system using face recognition," 2013.